



Specific Risk Assessments for Visits and Activities Brackenhurst Environmental Education Centre

NB: These Specific Risk Assessments must be read in conjunction with the Nottinghamshire County Council Local Authority, Children, Families and Cultural Services – Generic Risk Assessments For Visits and Activities (September 2015)

These generic risk assessments are intended for use on all applicable events for a range of activities delivered on behalf of the Children, Families and Cultural Services. They should be consulted as the foundation for all the specific risk assessments within this document.

Authors:Simon WilliamsRelease Date:31.05.2020Review Date:30.05.2021File Path:k:\shared\risk assessments\2020 - 2021\brackenhurst risk assessments 2020- 2021.doc



Nottinghamshire County Council Local Authority Children, Families and Cultural Services Specific Risk Assessments For Visits and Activities Brackenhurst Environmental Education Centre



BR1. Visit to Animal Care Unit

- BR2. Cheese, Butter, Apple Juice Making
- BR3. Conservation Activities
- BR4. Farm / Site Walk
- BR5. Pond / Stream Dipping
- BR6. Trailer Rides
- BR7. Field Studies
- BR8 Greenhouse Visit
- BR9 Orienteering
- BR10. Outdoor and Adventurous Activities
- BR11. Working in the Centre
- BR12. Visit to Anderson Shelter
- BR13. Christmas Nativity
- BR14. Shelter Building
- BR15. Forest School / Off site Forest School / Stone Age Day
- BR16. Science Day (Air / Water Rockets)
- BR17. Camp Fire
- BR18. Coronavirus

NUMBER BR1 Visit to Animal Care Unit



Hazards Considered <i>Step 1</i>	Who might be harmed and how <i>Step 2</i>	Existing Control Measures: Step 3	Further action Step 3 Consider group supervision requirements, travel and hazards in the environment used.	Generic controls are being applied? If not detail in further actions	Risk when generic controls applied
Handling Animals	Pupils / Staff / Parents Injury / Illness / Scratch / Bite / Allergic Reaction / Bump head / Zoonoses Associated Disease Potential / EColi 0157	 School groups may only use the indoor rooms if accompanied by Centre staff or Unit staff. Contact / handling is only permitted if supervised by Centre teacher. Follow hygiene rules in DfES document 'Handbook for Group Leaders' Safety talks to all visitors before any contact. Additional adult supervision of small groups essential. Hand washing essential after any contact with animals and always before eating. Use of hand gel at farm after petting prior to washing hands at toilet block First Aid packs to be carried. Visiting schools should provide relevant medical information for the Centre teacher. Specific Inhalers / medication / Epipens etc to be carried during session and not left in the classroom. Safety talks to all visitors before entry to unit. Additional adult supervision of small groups essential. Avoid transmission of infection from hand to mouth. Fingers must not be put into eyes, nose or mouth. Regular contact by Centre teacher with staff at Animal Care Unit. Change or clean footwear before leaving site, wash hands. Pregnant women to avoid contact with lambing ewes. 	Inset training and Codes of Practice. Briefing of all Staff / Parents and Pupils.	Yes	Low / Med
Walk to Site	Pupils / Staff / Parents Slip / Trip / Falls / Vehicles	 Suitable footwear to be worn. Limit numbers inside Animal Care rooms to a max of 8. Adults to control traffic / farm vehicles while crossing stable yard 			

NUMBER BR1 Visit to Animal Care Unit

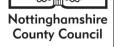


Hazards Considered Step 1	Who might be harmed and how Step 2	Existing Control Measures: Step 3	Further action Step 3 Consider group supervision requirements, travel and hazards in the	Generic controls are being applied? If not detail in	Risk when generic controls applied
	Denile (Denerte (environment used.	further actions	
Update	Pupils / Parents / Staff Injury / Illness	Due to new restrictions this activity is currently not being offered.		Yes	Low
		」 Refer to Brackenhurst Farm Visit Risk Assessment and 'Day Centre	s' Codes of Practice'		

Plus have regard for nature of the group, any pre-existing medical conditions, and continually risk assess throughout activity.

Assessment carried out by: Simon Williams Date: June 2020

NUMBER BR2 Cheese, Butter and Apple Juice Making



Hazards	Who might be	Existing Control Measures:	Further action - Step 3	Generic	Risk when
Step 1	harmed and how	Step 3	Consider group	controls are	all generic
	Step 2		supervision requirements,	being applied?	controls
			travel and hazards in the	If not detail in	applied
			environment used.	further actions	
Hot Liquids /	Pupils / Parents /	Adults only operating the microwave oven and carrying milk		Yes	Low
Heating Milk	Staff	back to the tables.			
	Injury / Scalds	• This adult should check that the milk is warm and not boiling (as			
		per cheese making instructions).	Inset Training and Codes		
		Adult/pupil ratios should be appropriate for the age group.	- of Practice		
Cutting Cloth	Pupils / Parents /	Adult only using scissors when cutting cloth (muslin for draining		Yes	Low
	Staff	cheese).	Briefing of all Staff /		
Making	Injury	Children stay seated at all times. This is done prior to consist by control staff	Parents and Pupils.	Yes	
Making	Pupils / Parents / Staff	This is done prior to session by centre staff.		res	Low
Cheese	Injury / Illness	 Ensure hands are washed before cheese making. Clean tables with anti-bacterial spray. 			
	injury / inness	 Clean equipment and hands before and after use. 			
Making butter	Pupils / Parents /	 This is done prior to session by centre staff. 	Inset Training and Codes	Yes	Low
Making butter	Staff	 Ensure hands are washed before butter making. 	of Practice	163	LOW
	Injury / Illness	 Clean tables with anti-bacterial spray. 			
	injury / innoce	 Clean equipment and hands before and after use. 	Briefing of all Staff /		
		Butter churns are made of glass and have moving parts. All	Parents and Pupils.		
		to be made aware how to correctly operate churn prior to			
		use			
Making Apple	Pupils / Parents /	Ensure hands are washed before apple juice making.	Inset Training and Codes	Yes	Low
Juice	Staff	Clean tables with anti-bacterial spray.	of Practice		
	Injury / Illness	Clean equipment and hands before and after use.			
		Some parts are made of metal and are heavy.	Briefing of all Staff /		
		Staff only to use knife to cut apples. Staff to supervise	Parents and Pupils.		
		mascerator.			
Updated	Pupils / Parents /	Due to new restrictions this activity is not being offered		Yes	Low
	Staff				
	Injury / Illness				
	Injury / Illness	See Safety Policies & Codes of Practice Bookle	 et		

Plus have regard for nature of the group, any pre-existing medical conditions, and continually risk assess throughout activity.

These are Specific risk assessments identifying key hazards and control measures associated with visits or activities.

Nottinghamshire County Council Specific Risk Assessment Children, Families and Cultural Services	
NUMBER BR2 Cheese, Butter and Apple Juice Making	Nottinghamshire County Council

Assessment carried out by: Simon Williams		
		Data Las 0000
	() of the second	Date: June 2020

NUMBER BR3 Conservation Activities (including Victorian Garden)



Hazards	Who might be	Existing Control Measures:	Further action - Step 3	Generic	Risk when
Considered	harmed and	Step 3	Consider group supervision	controls are	all generic
Step 1	how		requirements, travel and	being	controls are
	Step 2		hazards in the environment	applied?	applied
			used.	If not detail in	
				further actions	
Tools	Pupils /	 Appropriate clothing for the task (gloves, footwear etc). 		Yes	Low
	Parents / Staff	 Tool safety talk / tools stuck in ground after use and not lying 			
	Injury / Death	around. Scissor blades closed.	Inset training and Codes of		
		One person should never carry long objects.	Practice.		
		 Appropriate adult supervision ratio – 1:6. 			
		Demonstrate lifting and carrying techniques.	Visiting teachers need to be		
		 Beware of possible eye injury with garden canes / brambles / willow / twigs. 	aware of risks and choose		
Conservation	Pupils /	 Safety talks to all visitors including hands away from faces. 	activities according to age and ability of children.	Yes	Low
Activities	Parents / Staff	 Work gloves and suitable complete body cover to be worn. 	ability of crilidien.		
	Illness / Injury /	• Cover cuts and grazes with a waterproof plaster or rubber glove.	Each tool used needs a safety		
	Weils Disease	 First aid pack to be carried at all times. 	talk.		
		 Wash hands as soon as possible after activity. 			
		 Ensure tetanus injections are up to date. 	Always demonstrate use of		
		 See pond / stream dipping risk assessment. 	tools and safety issues.		
Wildlife	Pupils /	Stay away from any wildlife areas.		Yes	Low
	Parents / Staff				
	Injury / Death				
Walk to Site	<u> </u>				1 -
Weather	Pupils /	Centre teacher or visiting teacher to obtain daily forecast.	On occasion conditions may	Yes	Low
	Parents / Staff		be unsuitable		
	Injury / Death /				
	Illness				
Slips / Trips /	Pupils /	Suitable footwear to be worn		Yes	Low
Falls	Parents / Staff				
	Injury				
Update	Pupils /	Due to new restrictions this activity is not being offered		Yes	Low / Med
	Parents /				
	Staff				
	Injury / Illness				1

These are Specific risk assessments identifying key hazards and control measures associated with visits or activities.

NUMBER BR3 Conservation Activities (including Victorian Garden)

Nottinghamshire County Council

Plus have regard for nature of the group, any pre-existing medical conditions, and continually risk assess throughout activity.

Assessment carried out by: Simon Williams

NUMBER BR4 Farm / Site Walk (Including visit to sheep barns during lambing, Equestrian Centre etc)

Nottinghamshire County Council

Hazards Considered <i>Step 1</i>	Who might be harmed and how <i>Step 2</i>	Existing Control Measures: Step 3	Further action - Step 3 Consider group supervision requirements, travel and hazards in the environment used.	Generic controls are being applied? If not detail in further actions	Risk when all generic controls are applied
Slip / Trip / Fall	Pupils / Parents / Staff Injury	 Ensure that staff are familiar with the site have attended appropriate Inset training or been fully briefed by leader. Appropriate adult supervision: fives and under and special needs children 1:2, older children 1:5 or 1:6 is appropriate. Pupils never alone. Pupils to be well behaved and under control. Appropriate safety talk before walk. Extreme care should be taken on and around the slabs at the Main Hall. They are slippery when wet. Beware of debris, equipment, machinery / tools left unattended. 		Yes	Low
Strangers	Pupils / Parents / Staff Injury / Abduction / Death	 Appropriate adult supervision: fives and under and special needs children 1:2, older children 1:5 or 1:6 is appropriate. Pupils never alone. Appropriate safety talk before walk. 	Refer to Codes of Practice and Farm Safety checklist. Site map available at Inset	Yes	Low
Vehicles / Horses	Pupils / Parents / Staff Injury / Death	 Groups to walk together on one side of the road and should stop to let any traffic pass. Ensure that staff are familiar with the site and have access to a site map. Children's safety talk should include briefing about staying together. 		Yes	Low
Lost or Separated	Pupils / Parents / Staff Injury / Abduction / Death	 Ensure that staff are familiar with the site have attended appropriate Inset training or been fully briefed by leader. Appropriate adult supervision: fives and under and special needs children 1:2, older children 1:5 or 1:6 is appropriate. Pupils never alone. 		Yes	Low

NUMBER BR4 Farm / Site Walk

(Including visit to sheep barns during lambing, Equestrian Centre etc)

Nottinghamshire County Council

Hazards Considered <i>Step 1</i>	Who might be harmed and how <i>Step 2</i>	Existing Control Measures: Step 3	Further action - Step 3 Consider group supervision requirements, travel and hazards in the environment used.	Generic controls are being applied? If not detail in further actions	Risk when all generic controls are applied
Animal faeces	Pupils / Parents / Staff Illness / Death	 Ensure all visitors, adults and children are familiar with Farm Safety checklist. Appropriate footwear should be worn and cleaned after use. Wellingtons are available at the Centre. Hands washed after any contact to animals and gardening activities, especially before eating. This should be supervised for the youngest children. 		Yes	Low / Med
Animals / Dogs	Pupils / Parents / Staff Injury / Illness / Death	 How to act around unleashed dogs. Safety talks to all visitors before any contact with animals. The Centre teacher must supervise any contact with the animals. Pregnant women should not come into contact with pregnant sheep / goats. It cannot be guaranteed that sheep / goats are not pregnant and so advice is for pregnant women to not visit the farm. 	Refer to Codes of Practice and Farm Safety checklist. Site map available at Inset	Yes	Low
Poisoning	Pupils / Parents / Staff Illness / Death	Safety talk on berries/fungi given before leaving centre.		Yes	Low
Insects	Pupils / Parents / Staff Illness / Death / Injury / Allergic Reaction	 Care with insects and nettles Visiting schools should provide relevant medical information for the Centre teacher. Inhalers / medication etc to be carried during session and not left in the classroom. First aid kit to be carried at all times. 	Provide medical information at planning meeting or on arrival at Centre	Yes	Low

NUMBER BR4 Farm / Site Walk

(Including visit to sheep barns during lambing, Equestrian Centre etc)

Nottinghamshire County Council

Hazards Considered <i>Step 1</i>	Who might be harmed and how <i>Step 2</i>	Existing Control Measures: Step 3	Further action - Step 3 Consider group supervision requirements, travel and hazards in the environment used.	Generic controls are being applied? If not detail in further actions	Risk when all generic controls are applied
Fencing (including electric)	Pupils / Parents / Staff Injury	 Electric fences are marked where appropriate. Caution at foot bridge near control 2 of Orienteering Course in the Hall and Gardens. The electric fence continues along the surrounding ditch (called a Haha) around Brackenhurst Hall grounds. The electric fence also runs alongside the footpath walk to Equine and Animal Care Unit. All visitors are advised to stay away from fences unless identified as safe. Barbed wire fences should be avoided at all times. Adults only to open heavy weighted kissing gates 	Assume electrified unless stated as otherwise	Yes	Low
Weather	Pupils / Parents / Staff Injury / Illness / Death	 In high winds children should not be under and around our mature trees. Centre teacher or visiting teacher to obtain daily forecast. Appropriate clothing worn eg waterproofs, hat, gloves, sun cream. Some clothing available at centres ask for details. 		Yes	Low

NUMBER BR4 Farm / Site Walk (Including visit to sheep barns during lambing, Equestrian Centre etc)

Nottinghamshire County Council

Hazards Considered <i>Step 1</i>	Who might be harmed and how <i>Step 2</i>	Existing Control Measures: <i>Step 3</i>	Further action - Step 3 Consider group supervision requirements, travel and hazards in the environment used.	Generic controls are being applied? If not detail in further actions	Risk when all generic controls are applied
Livestock and handling animals	Pupils / Parents / Staff Injury / Illness / Death (including EColi 0157)	 All visitors are to be quiet and calm and respect all animals on the farm Follow hygiene rules in DfES document 'Handbook for Group Leaders'. Avoid transmission of infection from hand to mouth. Hand washing essential after any contact with animals and always before eating. Use of hand gel at farm after petting prior to washing hands at toilet block. Change or clean footwear before leaving site, wash hands. Adult ratio for under-fives is 1:2. Pregnant women to avoid contact with lambing ewes. 	Inset Training. Briefing of all staff and pupils.	Yes	Low / med
Unaware of codes of practice	Pupils / Parents / Staff Injury / Death	Refer to 'Day Centres' Codes of Practice' which all teachers are given and made aware of at INSET and other visiting adults at start of day to ensure best practice and awareness of all adults.	Could be laminated to prevent waste	Yes	Low

Plus have regard for nature of the group, any pre-existing medical conditions, and continually risk assess throughout activity.

Assessment carried out by: Simon Williams Date: June 2020

NUMBER BR5 Pond / Stream Dipping



harmed and how				
Step 2	Step 3	Consider group supervision requirements, travel and hazards in the environment used.	controls are being applied? If not detail in further actions	generic controls are applied
Pupils / Staff / Parents Injury / Illness / Death (including Weil's disease etc)	 Always dip on the platform: 10 children max. Rails around platform. Pupils should never enter the water. Close adult supervision of small groups, 1:6. Throw line / spare clothes taken to pond. Safety talks to all visitors including hands away from faces. Cover cuts and grazes with waterproof plaster or rubber glove. First aid pack to be carried at all times. Wash hands and equipment as soon as possible after activity. Use wet wipes on site if appropriate. Avoid splashing. 	Inset training and Codes of Practice	Yes	Low
Pupils / Staff / Parents Injury / Death	Stay on the platform away from any wildlife.		Yes	Low
Pupils / Staff / Parents Illness / Injury / Death	Water conditions to be assessed by Leader.	On occasions conditions may be unsuitable	Yes	Low
Pupils / Staff / Parents Injury / Death	Suitable footwear/clothing to be worn.		Yes	Low
Pupils / Parents / Staff Injury / Illness	All equipment will be sanitised after each group and where possible left for the recommended 72h between different school groups	Cleaning will be carried out by Brack staff	Yes	Low / Med
	Pupils / Staff / Parents Injury / Illness / Death (including Weil's disease etc) Pupils / Staff / Parents Injury / Death Pupils / Staff / Parents Illness / Injury / Death Pupils / Staff / Parents Injury / Death Pupils / Staff / Parents Injury / Death Pupils / Parents / Staff	Pupils / Staff / Parents Injury / Illness / Death (including Weil's disease etc)• Always dip on the platform: 10 children max. • Rails around platform. • Pupils should never enter the water. • Close adult supervision of small groups, 1:6. • Throw line / spare clothes taken to pond. • Safety talks to all visitors including hands away from faces. • Cover cuts and grazes with waterproof plaster or rubber glove. • First aid pack to be carried at all times. • Wash hands and equipment as soon as possible after activity. Use wet wipes on site if appropriate. • Avoid splashing.Pupils / Staff / Parents Injury / DeathStay on the platform away from any wildlife. Suitable footwear/clothing to be worn.Pupils / Staff / Parents Injury / DeathSuitable footwear/clothing to be worn.Pupils / Parents / StaffAll equipment will be sanitised after each group and where possible left for the recommended	Pupils / Staff / Parents Injury / Illness / Death (including Weil's disease etc)• Always dip on the platform: 10 children max. • Rails around platform. • Pupils should never enter the water. • Close adult supervision of small groups, 1:6. • Throw line / spare clothes taken to pond. • Safety talks to all visitors including hands away from faces. • Cover cuts and grazes with waterproof plaster or rubber glove. • First aid pack to be carried at all times. • Wash hands and equipment as soon as possible after activity. Use wet wipes on site if appropriate. • Avoid splashing.Inset training and Codes of PracticePupils / Staff / Parents Injury / DeathStay on the platform away from any wildlife. Injury / DeathOn occasions conditions may be unsuitablePupils / Staff / Parents Injury / DeathSuitable footwear/clothing to be worn.On occasions conditions may be unsuitablePupils / Staff / Parents Injury / DeathAll equipment will be sanitised after each group and where possible left for the recommendedCleaning will be carried out by Brack staff	Pupils / Staff / Parents Injury / Illness / Death (including Weil's disease etc)• Always dip on the platform: 10 children max. • Rails around platform. • Pupils should never enter the water. • Close adult supervision of small groups, 1:6. • Throw line / spare clothes taken to pond. • Safety talks to all visitors including hands away from faces. • Cover cuts and grazes with waterproof plaster or rubber glove. • First aid pack to be carried at all times. • Wash hands and equipment as soon as possible after activity. Use wet wipes on site if appropriate. • Avoid splashing.In not detail in further actions PracticeYesPupils / Staff / Parents Injury / DeathStay on the platform away from any wildlife. Water conditions to be assessed by Leader.On occasions conditions may be unsuitableYesPupils / Staff / Parents Injury / DeathSuitable footwear/clothing to be worn. and where possible left for the recommendedCleaning will be carried out by Brack staffYes

Plus have regard for nature of the group, any pre-existing medical conditions, and continually risk assess throughout activity.

Assessment carried out by: Simon Williams

NUMBER BR6 Trailer Rides



Hazards	Who might be	Existing Control Measures:	Further action - Step 3	Generic	Risk when all
Considered	harmed and how	Step 3	Consider group supervision	controls are	generic controls
Step 1)	Step 2		requirements, individual	being applied?	are applied
			needs, travel and hazards in	If not detail in	
			the environment used.	further actions	
Falls /	Pupils / Parents / Staff	 New door and higher rail surround in place. 	New College guidelines	Yes	Low
Scratches /	Injury / Death	 Adult supervision of group is essential. 	instigated the change		
Bumps		 Total numbers on trailer reduced. 			
		• All pupils, adults must be sitting down. No one is			
		allowed to ride still standing.			
		 Safety talks to all riding on the trailer. 			
		 Safety talks to all exiting the trailer. 			
		 Safety handrail now in place. 			
		 Foam padding covering all central support rails. 			
		As trailer passes trees watch for long twigs inside			
		trailer.			
Weather	Pupils / Parents / Staff	 Wind chill factor is increased on the trailer. 	On occasion conditions may	Yes	Low
	Illness / Injury / Death	 Trailer rides should not go ahead on very cold 	be unsuitable		
		days.			
Update	Pupils / Parents /	Due to new restrictions this activity is not being		Yes	Low
	Staff	offered			
	Injury / Illness				
		Refer to 'Day Centres' Codes of P	ractice'		

Plus have regard for nature of the group, any pre-existing medical conditions, and continually risk assess throughout activity.

Assessment carried out by: Simon Williams

NUMBER BR7 Field Studies



Nottinghamshire County Council

Hazards	Who might be	Existing Control Measures:	Further action Step 3	Generic	Risk when all
Considered	harmed and how	Step 3	Consider group supervision	controls being	generic controls
Step 1	Step 2		requirements, travel and	applied?	are applied
			hazards in the environment	If not detail in	
			used.	further actions	
Woodland Searc	h				
Insects	Pupils / Parents / Staff	 First aid pack to be carried at all times. 		Yes	Low
	Illness / Injury / Death	 Safety talks to all visitors about safe collection of 			
		minibeasts and correct use of equipment.			
		 Appropriate adult supervision of small groups, 			
		suggest 1:6.			
		 Children and adults must not leave designated 			
		areas.	Inset training and Codes of		
		Allergies, medical conditions to be pointed out by	Practice		
		visiting teacher prior to activity commencing.	1 Tublice		
		Safety talks to all visitors.	_		
Mushrooms /	Pupils / Parents / Staff	No one to collect berries or mushrooms.		Yes	Low
Berries	Illness / Poisoning /				
	Death		_		
Wildlife	Pupils / Parents / Staff	Stay away from any wildlife areas.		Yes	Low
	Injury / Death				
Weather	Pupils / Parents / Staff	Centre teacher or visiting teacher to obtain daily	On occasion conditions may	Yes	Low
A A A A A	Illness / Injury / Death	forecast.	be unsuitable		
Cuts / Scratches	Pupils / Parents / Staff	Wash hands and equipment as soon as possible	Supervise younger children	Yes	Low
	Infection / Illness /	after activity.			
	Injury	Use wet wipes on site if appropriate.			
		Cover open cuts and scratches with a waterproof			
Wall (- O'(-		plaster.			
Walk to Site	1		-	1	1
Trips / Falls /	Pupils / Parents / Staff	Suitable footwear/clothing to be worn.	Supervise younger children	Yes	Low
Bumps	Injury / Death		1 2 3		
		See Generic RA 7 - Walks In Normal		_	
	Refer to I	BR4 Brackenhurst Farm Visit Risk Assessment and	'Day Centres' Codes of Practic	e'	
ŗ	Plus have regard for natur	e of the group, any pre-existing medical conditions, and	continually risk assess through	ut activity	

Assessment carried out by: **Simon Williams**

NUMBER BR8 Greenhouse Visit



Hazards Considered <i>Step 1</i>	Who might be harmed and how <i>Step 2</i>	Existing Control Measures: Step 3	Further action Step 3 Consider group supervision requirements, individual needs, travel and hazards in the environment used.	Generic controls are being applied? If not detail in further actions	Risk when all generic controls are applied
Slip / Trip / Fall / Bump / Cut from glass	Pupils / Parents / Staff Injury / Death	 Walking only in and around greenhouse. Appropriate adult supervision. Pupils to be well behaved and under control. Appropriate safety talk before activity. Limit numbers inside greenhouse area - maximum 15 Less inside a small greenhouse like the peach case, recommend group size & supervision 1:6. Suitable footwear to be worn. 	Refer to Codes of Practice	Yes	Low
Poisonous / Irritant Plants	Pupils / Parents / Staff Illness / Death	Visitors to be informed of hazardous plants by Centre teacher, greenhouse staff or clear signs.	These areas are to be avoided	Yes	Low
Hazardous Substances / Chemicals	Pupils / Parents / Staff Illness / Injury / Death	 Visitors to be informed of chemical use by Centre teacher, greenhouse staff or clear signs. Washing of hands after greenhouse/garden activities. 		Yes	Low
Weather	Pupils / Parents / Staff Illness / Injury / Death	Weather conditions (high winds) should be taken into consideration when visiting greenhouse area.		Yes	Low
		Refer to 'Days Centres Codes of Pra	actice'		

Plus have regard for nature of the group, any pre-existing medical conditions, and continually risk assess throughout activity.

Assessment carried out by: Simon Williams

NUMBER BR9 Orienteering



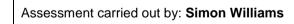
Hazards	Who might be	Existing Control Measures:	Further action Step 3	Generic controls	Risk when all
Considered Step 1	harmed and how <i>Step 2</i>	Step 3	Consider group supervision requirements, individual needs, travel and hazards in the environment used.	are being applied? If not detail in further actions	generic controls are applied
Slip / Trip/ Fall / Bump / Sting	Pupils / Parents / Staff Injury / Illness / Death	 Appropriate clothing for orienteering. Appropriate adult supervision ratios; 1:6. Appropriate safety talk before activity, to include fences, hygiene, boundaries etc. Suitable footwear to be worn. First aid pack / mobile phone to be carried at all times. Watch for nettles in some orienteering control areas Whistle to be carried for first aid purposes and to gather group. 	Wellingtons available for use at the centre	Yes	Low
Asthma	Pupils / Parents / Staff Illness / Death	Inhalers to be carried and not left in classroom.		Yes	Low
Vehicles / Machinery / Equipment on site	Pupils / Parents / Staff Injury / Death	Orienteering visitors warned of possible machinery / equipment vehicles in area and how to act.		Yes	Low
Animal faeces	Pupils / Parents / Staff Illness / Death	 Safety talks to all visitors including use of and cleaning appropriate footwear Wash hands as soon as possible after activity. 		Yes	Low
Animals / Horses etc	Pupils / Parents / Staff Injury / Death	All visitors informed how to behave around animals / horses.		Yes	Low
Weather	Pupils / Parents / Staff Illness / Injury / Death	 Centre teacher or visiting teacher to obtain daily forecast, assess on going weather conditions. Children should not go under or around our mature trees in high winds. 	On occasion, conditions may be unsuitable	Yes	Low
Electric Fencing	Pupils / Parents / Staff Injury / Death	Electric fences are marked where appropriate. Caution at foot bridge near control 2 of Orienteering Course in the Hall and Gardens. The electric fence continues along the surrounding ditch (called a Haha) around Brackenhurst Hall grounds.	Brief at Pre visits for teachers tell children at start of activity	Yes	Low

NUMBER BR9 Orienteering



Hazards Considered <i>Step 1</i>	Who might be harmed and how <i>Step 2</i>	Existing Control Measures: Step 3	Further action Step 3 Consider group supervision requirements, individual needs, travel and hazards in the environment used.	Generic controls are being applied? If not detail in further actions	Risk when all generic controls are applied
Pond / Open Water hazards	Pupils / Parents / Staff Illness / Injury /Death	 Large pond in hall grounds and 3 small fish ponds (2 in sunken garden adj. to Orangery; 1 in rose garden) Orienteering routes are around the pond and may cross the bridge. Children shouldn't need to go near the 3 fish ponds. Brief at Pre visits for teachers Tell Staff, other adults, children at start of activity to avoid water, especially when covered in green weeds 	Brief at Pre visits for teachers tell children at start of activity	Yes	Low
Update	Pupils / Parents / Staff Injury / Illness	All maps will be laminated so they can be sanitised between groups and duplicate sets produced so they can be rotated with groups if needed		Yes	Low
	Refer to	See Generic RA 20 - School Led Group to Organise 3R4 Brackenhurst Farm Visit Risk Assessment and '		ice'	

Plus have regard for nature of the group, any pre-existing medical conditions, and continually risk assess throughout activity.



NUMBER BR10 Outdoor and Adventurous Activities



Hazards	Who might be	Existing Control Measures:	Further action - Step 3	Generic controls	Risk when all
Considered	harmed and how	Step 3	Consider group	being applied?	generic
Step 1	Step 2		supervision requirements,	If not detail in	controls are
			individual needs, travel	further actions	applied
			and hazards in the		
			environment used.		
Team Challenges		1			
Slip / Trip / Fall /	Pupils / Parents / Staff	Appropriate clothing and footwear for the activity.	Inset training and Codes	Yes	Low
Bump	Injury / Illness / Death	Appropriate adult supervision ratio, suggest 1:6.	of practice.		
		Children are well supervised and under control.			
		• Pupils, staff, adults have understood objectives and	Visiting teachers need to		
		are working safely.	be aware of risks and		
		Demonstrate lifting and carrying techniques, with	choose activities		
		objects and other people.	according to age and		
		• First aid pack to be carried at all times.	ability of children.		
		• Suitable clothing – see Intro to Day Centres booklet.			
Asthma	Pupils / Parents / Staff	Inhalers to be carried and not left in classroom.		Yes	Low
<u> </u>	Illness / Death				
Sensory / Blindfo					
Slip / Trip / Fall /	Pupils / Parents / Staff	Suitable clothing see Intro to Day Centres booklet.	Inset training and Codes	Yes	Low
Bump	Injury / Illness / Death	Wash hands as soon as possible after activity.	of practice.		
		Adequate supervision to allow one adult per group.	Visiting teachers need to		
		Teacher gives safety talk before starting activity.	be aware of risks and		
		• Use of appropriate area. Check for hazards before	choose activities		
		starting.	according to age and		
		Remove glasses before wearing blindfold.	ability of children.		
Weather	Pupils / Parents / Staff	Centre teacher or visiting teacher to obtain daily	On occasion, conditions	Yes	Low
	Injury / Illness / Death	forecast.	may be unsuitable		
Update	Pupils / Parents /	Due to new restrictions Blindfolds will not be used		Yes	Low
	Staff	until further notice			
	Injury / Illness				
		See Generic RA 14 - Outdoor Problem S			
		Refer to 'Days Centres' Codes of Prace	ctice		

Plus have regard for nature of the group, any pre-existing medical conditions, and continually risk assess throughout activity.

These are Specific risk assessments identifying key hazards and control measures associated with visits or activities.

Nottinghamshire County Council Specific Risk Assessment Children, Families and Cultural Services NUMBER BR10 Outdoor and Adventurous Activities	Nottinghamshire County Council

Assessment carried out by: Simon Williams

NUMBER BR11 Working in the Centre



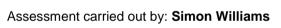
Hazards Considered <i>Step 1</i>	Who might be harmed and how <i>Step 2</i>	Existing Control Measures: Step 3	Further action - Step 3 Consider group supervision requirements, individual needs, travel and hazards in the environment used.	Generic controls are being applied? If not detail in further actions	Risk when all generic controls are applied
Fire	Pupils / Parents / Staff Injury / Illness / Death	 Only fight fires if small enough and use the correct extinguisher. Dial 9 – 999 and evacuate the building or evacuate and Dial 999 from the mobile. Assemble at appropriate points. Do not re-enter the building until told it is safe to do so be the emergency services. Carry out regular fire drills. 	 Staff fire awareness required. List of all on site must be brought by schools. Signs fitted to exits. Windows open to allow use as an exit. 	Yes	Low
Electrical Equipment	Pupils / Parents / Staff Injury / Illness / Death	 Shown how to use equipment including RCDs . PAT testing carried out each year. Ongoing visual checks. Electrical items not used near water. 	Each group visit only for a day. Need regular updates.	Yes	Low
Hot Liquids	Pupils / Parents / Staff Injury / Death	 Hot drinks must not be passed around over the children. COSHH substances stored appropriately. First aid kits available. Pupils not allowed in kitchen area. 		Yes	Low
Finger Traps	Pupils / Parents / Staff Injury	 Finger guards fitted to doors where pupils have access. Scissors are not pointed. Furniture checked regularly. 		Yes	Low
Tools	Pupils / Parents / Staff Injury	 Tools stored in locked areas. Glue guns to be used by adults only. First aid kits available. 		Yes	Low
Floors	Pupils / Parents / Staff Injury	 Floor well maintained and non-slip cleaning materials used. When floors are wet 'wet floor' sign used. Spills wiped up immediately. 		Yes	Low

NUMBER BR11 Working in the Centre



Hazards	Who might be	Existing Control Measures:	Further action - Step 3	Generic controls	Risk when all
Considered	harmed and how	Step 3	Consider group	are being	generic
Step 1	Step 2		supervision requirements,	applied?	controls are
			individual needs, travel	If not detail in	applied
			and hazards in the	further actions	
			environment used.		
Intruders	Pupils / Parents / Staff	 All doors locked when visitors on site. 		Yes	Low
	Injury / Death	 No child to be left alone anywhere at any time. 			
Update	Pupils / Parents /	While working in the centre hands will be washed	Staff will carry out the	Yes	Low
	Staff	regular and sanitiser used, 'touch' areas cleaned	cleaning of 'touch'		
	Injury / Illness	regular	areas		
		Refer to 'Day Centres' Codes of Prac	tice'		

Plus have regard for nature of the group, any pre-existing medical conditions, and continually risk assess throughout activity.



NUMBER BR12 Visit to Anderson Shelter (part of Evacuee Day)



Nottinghamshire County Council

Hazards	Who might be	Existing Control Measures:	Further action - Step 3	Generic controls	Risk when all
Considered	harmed and how	Step 3	Consider group	are applied?	generic
Step 1	Step 2		supervision requirements,	If not detail in	controls are
			travel and hazards in the	further actions	applied
			environment used.		
Slips / Trips /	Pupils / Staff / Parents	Ensure staff familiar with shelter and attended	Refer to Codes of	Yes	Low
Falls / Bumps	Injury	appropriate INSET.	Practice		
		 Pupils well behaved and under control. 			
		Appropriate safety talk.			
		Limit numbers 8 maximum inside shelter.			
		Suitable footwear to be worn.			
		Watch your head / back when entering the shelter as the opening is quite small			
Update	Pupils / Staff /	Due to new restrictions this activity is not being		Yes	Low
	Parents / illness	offered due to the restricted space inside.			
		Refer to 'Day Centres Codes of Pra	actice'	1	1

Plus have regard for nature of the group, any pre-existing medical conditions, and continually risk assess throughout activity.

Assessment carried out by: Simon Williams Date: June 2020	
---	--

NUMBER BR13 Christmas Nativity



Hazards	Who might be	Existing Control Measures:	Further action - Step 3	Generic controls	Risk when all
Considered <i>Step 1</i>	harmed and how <i>Step 2</i>	Step 3	Consider group supervision requirements, individual needs, travel and hazards in the environment used.	are being applied? If not detail in further actions	generic controls are applied
Traffic	Pupils / Staff / Parents Injury / Death	 Ensure staff familiar with site and route and have attended the appropriate Inset training. Appropriate adult supervision as specified in guidelines. It is advisable for the children to wear Fluorescent vests or bands and suitable warm durable foot wear. 	Refer to Codes of Practice and Farm Safety checklist	Yes	Low
Handling Animals (especially Sheep / Donkey)	Pupils / Staff / Parents Illness (including EColi 0157) / Injury / Death	 Pupils to be well behaved and under control. Contact/handling is only permitted if supervised by Centre teacher. Safety talks to all visitors before any contact with animals. First Aid pack to be carried. Follow hygiene rules in DfES document 'Handbook for Group Leaders'. Avoid transmission of infection from hand to mouth. Hand washing essential after any contact with animals and always before eating. Use of hand gel at farm after petting prior to washing hands at toilet block. Change or clean footwear before leaving site, wash hands. Adult ratio for under-fives is 1:2. Pregnant women to avoid contact with lambing ewes. Visiting schools should provide relevant medical information for the Centre teacher. Inhalers / medication etc to be carried during the session and not left in the classroom. 	Inset Training briefing of all staff and pupils	Yes	Low / Med
Update	Pupils / Staff / Parents / illness	Due to new restrictions this activity is not being offered at this Centre, this will be reviewed 2021		Yes	Low

These are Specific risk assessments identifying key hazards and control measures associated with visits or activities.

NUMBER BR13 Christmas Nativity



Hazards Considered	Who might be harmed and how	Existing Control Measures: Step 3	Further action - Step 3 Consider group supervision	Generic controls are being applied?	Risk when all generic
Step 1	Step 2		requirements, individual needs, travel and hazards in the environment used.	lf not detail in further actions	controls are applied
Refer to BR4 Brackenhurst Farm Visit / BR1 Animal Care Unit Risk Assessments and 'Day Centres' Codes of Practice'					

Plus have regard for nature of the group, any pre-existing medical conditions, and continually risk assess throughout activity.

Assessment carried out by: Simon Williams

NUMBER BR14 Shelter Building



Hazards	Who might be	Existing Control Measures:	Further action - Step 3	Generic controls	Risk when all
Considered	harmed and how	Step 3	Consider group supervision	are being applied?	generic
Step 1	Step 2		requirements, individual	lf not detail in	controls are
			needs, travel and hazards	further actions	applied
			in the environment used.		
Shelter Building	Pupils / Staff / Parents	First Aid kit carried.	Inset training	Yes	Low / Med
	Injury / Illness / Death	 Medication / asthma inhalers, sun cream where needed. 	and Codes of Practice		
		 Full body cover at all times, old clothes, long 			
		sleeves and trousers, suitable footwear.			
		 No one to be inside shelter when being 			
		demolished.			
		 Adult supervision to ensure safe construction – 			
		consider size and weight of materials used i.e. not			
		too long – one person on each end.			
		 Test shelter before anyone inside. 			
		 Size of shelters should be appropriate to age of 			
		pupils.			
Walking to and	Pupils / Staff / Parents	 Staff / adults pupils to be aware that along inner 		Yes	Low
from Millennium	Injury / Illness / Death	perimeter (opposite to road side of Millennium			
Wood.		Wood) there is an electric fence.			
		 Take care walking through rose garden and use 			
		access gap to avoid road walking.			
Bracken	Pupils / Staff / Parents	Gloves should be worn, especially when pulling up		Yes	Low
	Illness / Injury / Death	bracken.			
		Wash hands thoroughly afterwards	Teacher awareness of		
Falling Logs /	Pupils / Staff / Parents	Prior to occupation of shelter building site check for	risks essential	Yes	Low
Branches	Injury / Death	any hanging branches that may have been			
		snapped or dislodged and left hanging in the tree	_		
Lifting	Pupils / Staff / Parents	Safety talk before start of activity.		Yes	Low
	Injury	 Pupils shown correct way to lift. 			
		Pupils should not lift heavy items.			
Getting Lost	Pupils / Staff / Parents	 Account for all pupils at all times. 		Yes	Low
	Injury / Abduction /	Closely – supervised small groups.			
	Death	 Define area to be used, to pupils. 			

NUMBER BR14 Shelter Building



Hazards	Who might be	Existing Control Measures:	Further action - Step 3	Generic controls	Risk when all
Considered	harmed and how	Step 3	Consider group supervision	are being applied?	generic
Step 1	Step 2		requirements, individual	If not detail in	controls are
			needs, travel and hazards	further actions	applied
			in the environment used.		
Weather	Pupils / Staff / Parents	 Consider weather conditions eg high winds / 	Get up-to-date	Yes	Low
	Illness / Injury / Death	thunder storms etc.	forecast for day		
		 Medication / asthma inhalers / sun cream where 			
		needed.			
Update	Pupils / Staff /	Due to new restrictions Brackenhurst will not		Yes	Low
	Parents / illness	offer gloves out to children, they will need to			
		bring their own with them.			

Plus have regard for nature of the group, any pre-existing medical conditions, and continually risk assess throughout activity.

Assessment carried out by: Simon Williams	Date: June 2020



NUMBER BR15 Forest School / Off Site Forest School / Stone Age Day

Hazards	Who might be	Existing Control Measures:	Further action - Step 3	Generic controls	Risk when all
Considered Step 1	harmed and how <i>Step 2</i>	Step 3	Consider group supervision requirements, individual needs, travel and hazards in the environment used.	are being applied? If not detail in further actions	generic controls are applied
Shelter Building	Pupils / Staff / Parents Injury / Illness / Death	 First Aid kit carried. Medication / asthma inhalers, sun cream where needed. Full body cover at all times, old clothes, long sleeves and trousers, suitable footwear. No one to be inside shelter when being demolished. Adult supervision to ensure safe construction – consider size and weight of materials used i.e. not too long – one person on each end. Test shelter before anyone inside. Size of shelters should be appropriate to age of pupils. 	Inset training and Codes of Practice	Yes	Low / Med
Walking to and from Millennium Wood.	Pupils / Staff / Parents Injury / Illness / Death	 Staff / adults pupils to be aware that along inner perimeter (opposite to road side of Millennium Wood) there is an electric fence. Take care walking through rose garden and use access gap to avoid road walking. 		Yes	Low
Bracken	Pupils / Staff / Parents Illness / Injury / Death	Gloves should be worn, especially when pulling up bracken.Wash hands thoroughly afterwards	Teacher awareness of	Yes	Low
Falling Logs / Branches	Pupils / Staff / Parents Injury / Death	Prior to occupation of shelter building site check for any hanging branches that may have been snapped or dislodged and left hanging in the tree	risks essential	Yes	Low
Lifting	Pupils / Staff / Parents Injury	 Safety talk before start of activity. Pupils shown correct way to lift. Pupils should not lift heavy items. 		Yes	Low
Getting Lost	Pupils / Staff / Parents Injury / Abduction / Death	 Account for all pupils at all times. Closely – supervised small groups. Define area to be used, to pupils. 		Yes	Low



NUMBER BR15 Forest School / Off Site Forest School / Stone Age Day

Hazards Considered <i>Step 1</i>	Who might be harmed and how <i>Step 2</i>	Existing Control Measures: Step 3	Further action - Step 3 Consider group supervision requirements, individual needs, travel and hazards in the environment used.	Generic controls are being applied? If not detail in further actions	Risk when all generic controls are applied
Weather	Pupils / Staff / Parents Illness / Injury / Death	 Consider weather conditions eg high winds / thunder storms etc. Medication / asthma inhalers / sun cream where needed. 	Get up-to-date forecast for day	Yes	Low
Hot liquids/heating milk/ moving with hot drinks	Pupils / Staff / Parents Spills and scalds, food allergies	 Pupils to be well behaved and under control. Safety talks to all visitors before giving out hot drinks. Cover how to handle cups, not moving around the classroom with drinks. First Aid pack to be on hand for spills or accidents. Follow hygiene rules in DfES document 'Handbook for Group Leaders'. Wash hands before consuming hot chocolate or any consumables. Adults ONLY to carry hot chocolate to pupils. Pupils must be sat down with hot drinks. Adults to check temperature of chocolate before serving. Correct Adult ratio to children. Visiting schools should provide relevant medical information for the Centre teacher and any details of food allergies or intolerances. A suitable alternative will be provided for any dairy free/food allergies noted. Schools MUST make centre aware of this BEFORE arrival. 	Pre-visit carried out before visit, Training/ Briefing of all staff and pupils before session starts.	Yes	Low / Med
Tools (incl bow saw, electric drill, billhook, knives, etc)	All participants Injury / Death	 Groups supervised correctly by centre tutor, forest school staff / helpers in correct ratios. Clear instructions given to all participants. PPE to be worn. Charged mobile phone on site. First Aid kit on site. FS leader to have current First Aid Certificate. Tool talk. 	Teacher awareness of risks essential. Safety brief prior to activity.	Yes	Med



NUMBER BR15 Forest School / Off Site Forest School / Stone Age Day

Hazards Considered <i>Step 1</i>	Who might be harmed and how <i>Step 2</i>	Existing Control Measures: Step 3	Further action - Step 3 Consider group supervision requirements, individual needs, travel and hazards in the environment used.	Generic controls are being applied? If not detail in further actions	Risk when all generic controls are applied
Activities using Rope	All participants Injury / Death	 Gloves to be worn if activity involves pulling on heavy rope. To be closely supervised if doing 'tug of war' style game. If possible use light coloured string or rope. Groups to be briefed about sighting of ropes to avoid entanglement, avoid snagging neck and sighting of low level ropes to avoid being a trip hazard. Any off cuts or old rope / string to be picked up and thrown away. Where possible to be clearly laid out and not hidden / buried. Leader to carry knife for cutting rope at all times. 		Yes	Low
General safety during off site FS Session	Pupils / Staff / Parents Injury / Illness / Death	 Carry out site recce prior to FS Session discussing arrangements with member of staff. Check weather forecast First Aid kit carried. FS Safety bag on site includes burns kit. Medication / asthma inhalers, sun cream where needed. Full body cover, at all times, old clothes, long sleeves and trousers, suitable footwear. Waterproof trousers and jacket advisedif inclement weather forecast Trip hazards are increased if running on site 	Inset training and Codes of Practice	Yes	Low / Med
Update	Pupils / Staff / Parents / illness	All equipment used during theses sessions will be sanitised and where possible left for the recommended 72h before being used by another group. Extra hand sanitiser will be used throughout the sessions.		Yes	Low / Med

Plus have regard for nature of the group, any pre-existing medical conditions, and continually risk assess throughout activity.

These are Specific risk assessments identifying key hazards and control measures associated with visits or activities.



Assessment carried out by: Simon Williams



NUMBER BR16 Science Day (Air / Water Rockets)

	•	Refer to 'Day Centres' Codes of Pra	actice'		•
Update	Pupils / Staff / Parents / illness	Due to new restrictions this activity will only be offered in School as a SOLA day.	Refer to SOLA Rocket Science day RA	Yes	Low
Weather	Pupils / Staff / Parents Illness / Injury / Death	 Consider weather conditions eg high winds / thunder storms etc. Medication / asthma inhalers / sun cream where needed. 	Get up-to-date forecast for day	Yes	Low
Flying Rockets	Staff / Pupils / Parents / Other adults Injury	 Safety talk before start of activity. First Aid kit carried. No-one in front of ramp during launches of rockets. Cones mark off safe zone and 'danger area'. Watch for other site users walking across danger area. Full body cover at all times, old clothes, long sleeves and trousers, suitable footwear. Medication / asthma inhalers, sun cream where needed. Wash hands thoroughly afterwards. Closely – supervised small groups. Define area to be used, to pupils. 	Intro safety talk. Teacher awareness of risks essential	Yes	Low / Med
Considered Step 1	harmed and how Step 2	Step 3	Consider group supervision requirements, individual needs, travel and hazards in the environment used.	are being applied? If not detail in further actions	generic controls are applied
Hazards	Who might be	Existing Control Measures:	Further action - Step 3	Generic controls	Risk when a

Plus have regard for nature of the group, any pre-existing medical conditions, and continually risk assess throughout activity.

Assessment carried out by: Simon Williams Date: June 2020

NUMBER BR17 Camp Fire



Hazards Considered <i>Step 1</i>	Who might be harmed and how <i>Step 2</i>	Existing Control Measures: Step 3	Further action - Step 3 Consider group supervision requirements, individual needs, travel and hazards in the environment used.	Generic controls are being applied? If not detail in further actions	Risk when all generic controls are applied
Fire	Pupils / Staff Burns / Injury / Death	 On arrival, tutor must seat the group in a carefully controlled manner. Tutors should ensure that the campfire is lit prior to the group arriving. Group must be positioned a safe distance away and briefed to stay at a designated distance from the fire. Group must remain seated at all times throughout the campfire, and tutor to remain vigilant at all times 	Teacher awareness of risks essential. Safety brief prior to activity.	Yes	Low
Extinguishing the fire	Pupils / Staff Injury	 Tutors must ensure that group are a safe distance away before attempting to put out the fire. The fire should be extinguished until all the embers have stopped glowing. 		Yes	Low
Fire getting out of control	Pupils / Staff Injury / Death	 Any spare wood should remain a safe distance away from the fire. A bucket of water should always be at the activity area to put the fire out when needed. Campfire activity must be carried out in designated Area 		Yes	Low

Plus have regard for nature of the group, any pre-existing medical conditions, and continually risk assess throughout activity.

Assessment carried out by: Simon Williams	Date: June 2020
---	-----------------



NUMBER BR17 COVID-19

Hazards Considered <i>Step 1</i>	Who might be harmed and how <i>Step 2</i>	Existing Control Measures: Step 3	Further action - Step 3 Consider group supervision requirements, individual needs, travel and hazards in the environment used.	Generic controls are being applied? If not detail in further actions	Risk when all generic controls are applied
Covid 19	Pupils / Staff / Parents Illness	 Brief everyone prior to session about keeping safe due to covid 19 during session. Maintain 2m social isolation where possible. Work in smaller groups to reduce possibility of being too close. Cough / sneeze into tissue or elbow. Sanitiser to be used before and after session and regularly during. Where possible to work individually on tasks in FS. If not maintain 2m isolation distance. Once finished, clean any equipment with warm soapy water (just as effective as the hand gel) and all equipment is left in store cupboard where virus can't survive. If a child begins to show symptoms whilst at Brackenhurst then he/she can be isolated from the rest of the group in the 2nd classroom as this room is not being booked at present. The child can wait there while parent / carers are contacted to arrange collection. The room will be sanitised once the child has been collected 	Teacher awareness of risks essential	Yes	Low / med

NUMBER BR17 COVID-19



Hazards Considered <i>Step 1</i>	Who might be harmed and how <i>Step 2</i>	Existing Control Measures: Step 3	Further action - Step 3 Consider group supervision requirements, individual needs, travel and hazards in the environment used.	Generic controls are being applied? If not detail in further actions	Risk when all generic controls are applied
Contracting Covid-19	Pupils / Staff/ Illness / Death Pupils / Staff/ Illness / Death	 Risk Assessment shared with all staff NCC signage in place, sign in sheets in use, QR code posted and digital thermometer in use. Sanitiser and hand washing facilities in several locations. IT equipment cleaned and restricted use. Emergency procedures reviewed and in place. Class room usage alternated. Enhanced cleaning regime in place including spot cleaning of contact points. Make it clear to staff, visiting groups and contractors that nobody who has been diagnosed with, or in close contact with 	environment usea.	Yes	Low / Med
		 anyone known to have contracted COVID-19 within the last 14 days should attend site. Staff must follow Interim COVID-19 Social Distancing Considerations 	Inset Training and see Codes of Practice		
	Pupils / Staff/ Illness / Death	 Advise staff, visiting groups and contractors that nobody with a cough, breathing difficulties or flu-symptoms should attend the site. 		Yes	Low / Med
	Pupils / Staff/ Illness / Death	 Soap and water and hand-sanitiser is available in kitchen for Notts Outdoors staff, in toilet areas for visiting staff and children Hand tissues for drying hands, NOT HAND TOWELS 		Yes	Low / Med

NUMBER BR17 COVID-19



Hazards Considered <i>Step 1</i>	Who might be harmed and how <i>Step 2</i>	Existing Control Measures: Step 3	Further action - Step 3 Consider group supervision requirements, individual needs, travel and hazards in the environment used.	Generic controls are being applied? If not detail in further actions	Risk when all generic controls are applied
Particular control measures for cleaning staff	Pupils / Staff/ Illness / Death	 Remind group at the start of the visit of the importance of good hand hygiene and washing hands or using hand sanitiser gel through the day Wash hands at start of visit, after using the toilet, after breaks and activities, before food preparation, before eating any food, before leaving Importance of avoiding touching eyes, nose and mouth with unwashed hands Catch your cough or sneeze in a tissue, dispose of properly in a bin and wash hands Posters up around the centre Remind group members to tell a member of staff if they feel unwell. Adhere to 2 meter distancing where possible 		Yes	Low / Med
	Pupils / Staff/ Illness / Death	 Gloves are available. And will be disposed of after use. PPE as noted in NCC guidance and Public Health England latest guidance Recommended cleaning products Discuss any concerns with Head of Centre. 		Yes	Low / Med
Group size	Pupils / Staff/ Illness / Death	 No more than one class at Brackenhurst until restrictions have been lifted 		Yes	Low / Med

NUMBER BR17 COVID-19

Plus have regard for nature of the group, any pre-existing medical conditions, and continually risk assess throughout activity.

Assessment carried out by: Simon Williams	Date: June 2020

